Battery State of Health & consumer transparency

UNECE EVE WG, 29th June 2020



LAST EDITED 29/06/2020



AVERE presentation overview

- 1. Introduction
- 2. AVERE proposal on SOH
- 3. Assessing the need for additional regulations
- 4. Comments on latest Commission proposal
- 5. Preliminary conclusions

Appendix

- Technical background: battery pack key characteristics, factors impacting EV range Ο
- Selected criteria to define best metric to define SOH Ο
- Limitations of onboard estimations Ο
- Details on AVERE proposal for onboard capacity retention, including verification proposal Ο

1. Introduction

Providing consumer transparency on battery aging for better EV uptake

Uncertainty around battery SOH slows down the transition towards zero-emission mobility

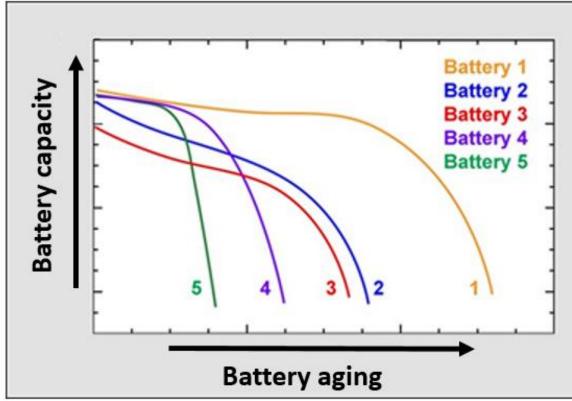
- Raises questions such as:
- How does a consumer buying a second hand EV know what they are buying?
- What about those buying for second life uses? Ο
- How is a warranty claim for battery life verified?
- How do regulators prevent sub-standard EVs from entering the market?

Consequences: EV residual values too low, monthly rates too high, obstacle to EV uptake


Policy need: provide transparency on battery capacity retention for customer protection

Capacity loss has no impact on safety/health/environment: this is a consumer & market issue

v ICE vehicles' energy degradation / range over lifetime not regulated either



https://batteryuniversity.com - Courtesy of the Dalhousie University



2. AVERE proposal on SOH

Customers need insight into SOH in a way that:

- understand
- Is accurate, transparent and verifiable so it can be trusted
- Is free for EV owners & can be activated by them whenever they want

It is also important that the **technical solution is practical.** It should be:

- Future-proof to apply to future EVs and cell chemistries
- Meaningful to the entire range of EVs
- Not add unnecessary costs
- Be easily verifiable

Criteria

Value to customers

Correlation with ba

Transparency to cu

Validation/Verificati feasibility at scale

Measurement feasi battery ECU

Using best metric to give free & reliable SOH information with most practical technical solution

Provides relevant information on battery health that customers & interested market operators can easily access and

	Description
S	How valuable and useful is the metric to customers
attery health	How indicative of battery health is the metric
ustomer	Well defined metric with good accuracy
tion	How feasible is it to validate the accuracy of the metric in the field.
sibility by	Evaluates the feasibility of onboard computation of the metric for a given accuracy target.



2. AVERE proposal on SoH

Towards a common industry definition of SoH: capacity retention as best SoH metric

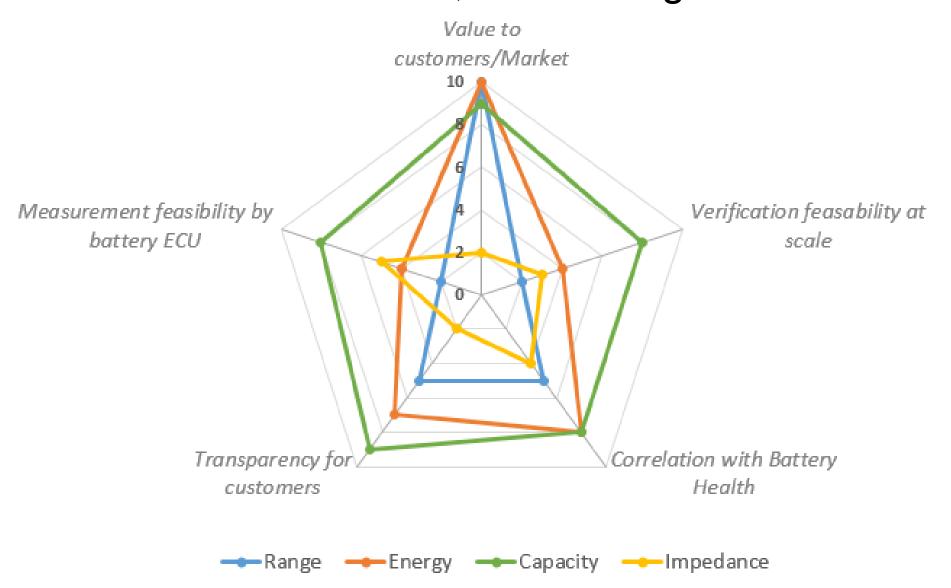
Using range, energy or impedance growth presents major flaws

✤ Range:

- Too many factors impact transparency and precision of range retention calculation
- Ο

✤ Energy:

- depends on application conditions and varies based on test temperature, discharge rate, etc.
- Test procedure requires correctly following the discharge load: complex and possibly imprecise Ο
- ••• on test conditions, hence single value can be misleading or inaccurate



Not a direct indication of battery health and not usable for standalone battery without vehicle-specific parameters

o Available energy is a function of battery capacity, voltage, impedance and discharge load, so battery energy

Impedance growth: Much less important than battery capacity loss as they relate to vehicle range, highly dependent

Criteria	Metric proposal : grade [0-10]			
	Range	Energy	Capacity	Impedance
Value to customers/Market	10	10	9	2
Verification feasability at scale	2	4	8	3
Correlation with Battery Health	5	8	8	4
Transparency for customers	5	7	9	2
Measurement feasibility by battery ECU	2	4	8	5





2. AVERE proposal on SOH SOH estimation and verification

Common, clear definition of SOH and clear pre-approved testing protocols:

- SOH measurement should not be based on obscure algorithms
- Testing protocols would be defined by OEMs (cf AVERE proposal of onboard capacity retention test) approved by regulators to provide needed flexibility and allow for comparability
- ✤ OEMs' SOH results and test execution could then be audited. by regulators against a pre-approved OEM SOH protocol. Any deviation would have a clear root cause.

Using SOH evaluation in best way for consumers:


- Verified, reliable and transparent SOH results based on regulatorapproved SOH protocol
- Limiting divergences in estimations and allowing comparability
- Results are directly displayed and usable by customers to make a battery warranty claim.

OEM-defined SOH measurement method based on common SOH definition and pre-approved protocol

Onboard battery capacity retention test available to run when needed

> SOH test results can be audited by regulator against approved protocol

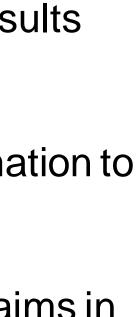
Consumers get transparent picture of battery performance and can make a warranty claim



- Customer can initiate a battery capacity test via the vehicle's user interface. The vehicle will automatically run the test procedure.
- Method A: Full discharge followed by a full charge
- Method B: Full charge followed by a full discharge
- The vehicle can automatically pick the ideal test method based on initial conditions, but user can override

- Read
- ✓ Measure capacity during full charge
- ✓ Process results

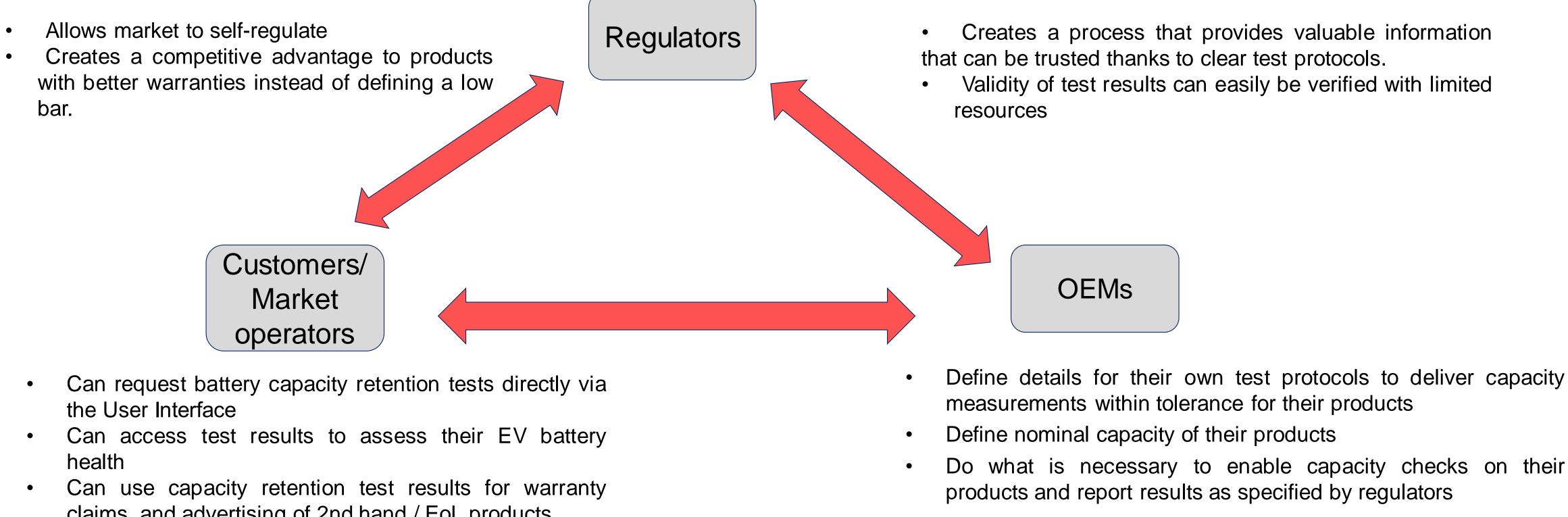
- ✓ Reach Full Discharge
- If a successful capacity test completes, results become available on the user interface
- This provides clear and trustworthy information to the customer
- Becomes a solution to handle warranty claims in a fair, clear and efficient fashion



2. AVERE proposal on SOH

Roles and responsibilities to communicate on SOH for better consumer transparency

- Define requirements for reported capacity retention diagnostic :
 - Accuracy target
 - Way to report results : resolution of report, OBD/dashboard, etc.
- Reviews and approves OEM's SOH protocol.
- Check that published protocols are correctly followed and deliver results that • meet accuracy targets



- claims, and advertising of 2nd hand / EoL products



3. AVERE proposal obviates the need for additional regulations

- competition for battery performance (like other aspects of vehicle reliability)
- It is possible to do a SoH check just before the battery reaches EoL in the vehicle for potential second use
- applies regardless of fast charging, temperatures, racing, This is regular business risk
- This obviates the need for:
 - Ex-ante MPRs 0
 - Testing of range retention 0
 - SoH testing during roadworthiness checks 0
 - Separate regulations for second-life SoH checks 0

AVERE proposal, in combination with manufacturer SoH warranty, will create market transparency and

* With the customer protected, the cost of poorly performing batteries is internalised with the OEM. Warranty

3. Unintended negative side effects of a battery MPR

Leads to batteries with harmful 'spare capacity'

- available to the customer to the battery to meet the MPR.
- zero-emission transport

Distorts markets

- context.
- warranty/capability; not everyone has the same retention expectation.

o In case the MPR is challenging, OEMs will add additional spare capacity - that won't be

o This increases the environmental footprint of batteries, adds mass and increases vehicle energy consumption, and increase product costs; all of which will slow the transition towards

o For a 150 km EV, 70% retention means substantial loss of utility; but a 1,000 km EV with 50% retention is still very functional. Performance objectives may be arbitrary in that

o Customers should still be able to purchase a product that has limited retention o In case the MPR is not challenging, the perceived quality of EVs can be negatively impacted

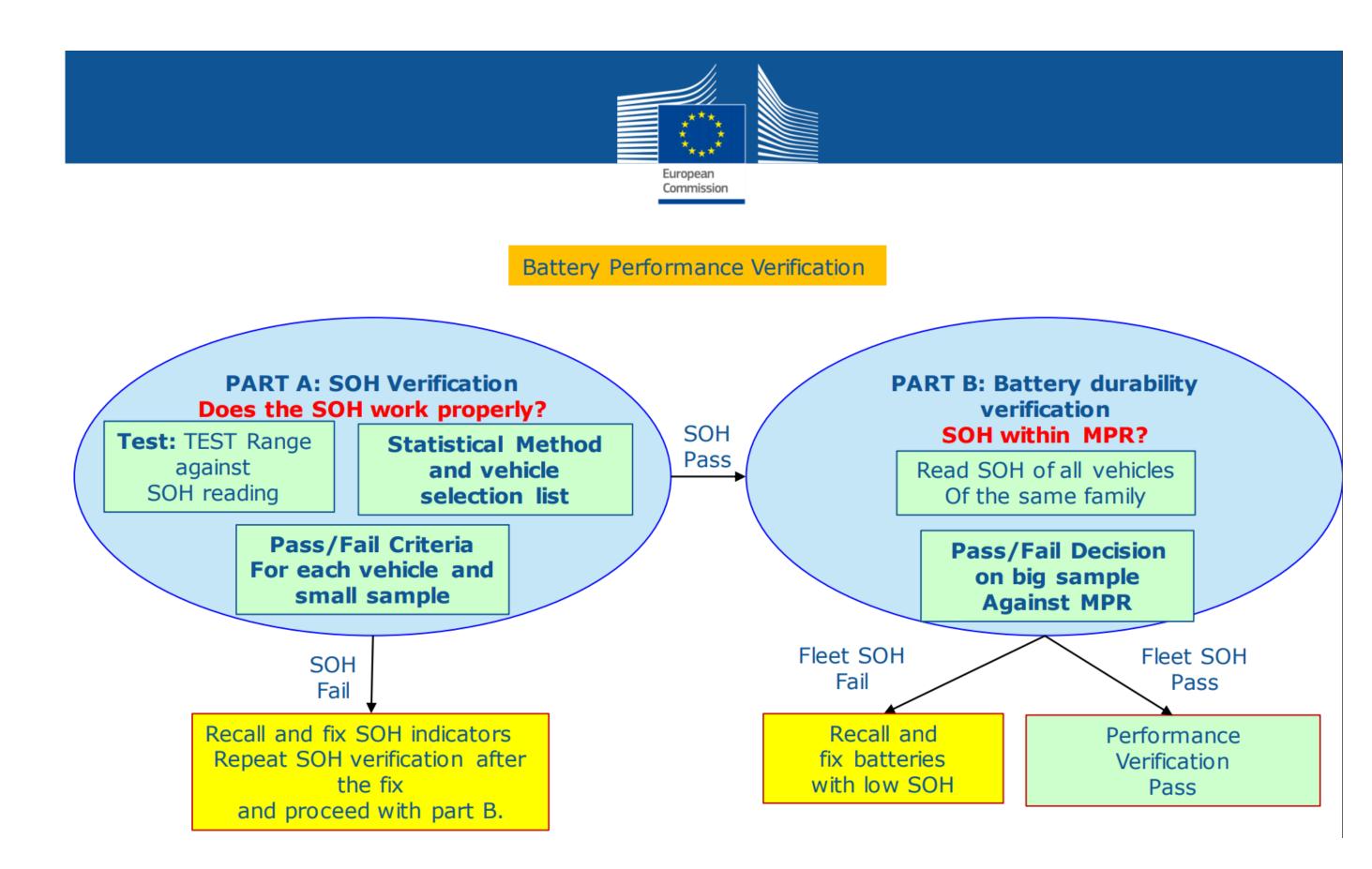


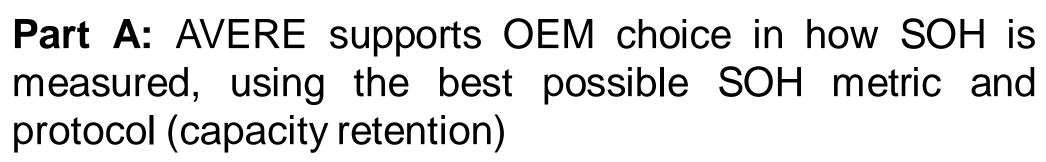






4. Comments on latest Commission proposal Especially on range check and MPRs



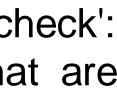


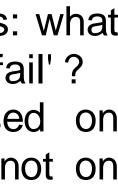
However, we see major challenges with the 'range check':

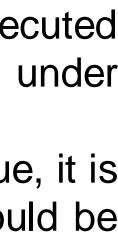
- This introduces many non-battery variables that are not regulated with ICE vehicles
- Confusion with battery retention warranty claims: what to do if SOH test indicates a 'pass', but range a 'fail'?
- Check of SOH methodology should be based on battery capacity retention like the OEM test, not on range

Part B of the proposal is not needed if Part A is executed well, because customers can get new battery under warranty.

Again, this is not a safety/health/environmental issue, it is a consumer quality and information issue and should be treated as such







5. Intermediate conclusions

Addressing uncertainty in EV battery deterioration accelerates the transition towards zero-emission transport: Market: it increases residual values (hence lowers monthly costs) • Customer: It provides him/her with the tool to claim warranty •••

- OEMs: It deters OEMs from bringing sub-standard vehicles to market •••

An effective, practical solution:

- provides SoH information that can be used in warranty claims **
- cost (other than the electricity used for the test)
- ••• vehicle

AVERE proposes an onboard SoH check based on capacity retention that fulfils these criteria

Regulators to define parameters of the SoH check, validate OEM protocols, and validate in use performance

This proposal obviates the need for additional regulations e.g. MPRs, range testing

imposes no additional burdens on EV owners: they can do the test anytime, without involvement of third parties, at no

uses battery capacity retention as a metric, in a context where there are complex dependencies between pack and







Appendix Overview

Technical background: battery pack key characteristics, factors impacting EV range

Selected criteria to define best SOH metric

Limitations of onboard estimations

Details on AVERE proposal for onboard capacity retention, incl verification proposal



Technical background

to empty.

Open-Circuit Voltage [V]: Voltage of the battery under no load.


Quantitative visualization of factors that impact EV range **Battery Pack key characteristics: <u>Capacity [Amp-hours]</u>**: Total amount of electric charge that can be delivered from full Vehicle Consumption • Very low deviation across test conditions : Charge vs Discharge, rate, temperature, etc. Decreases over battery aging • Depends on State of Charge and is a characteristic of the chemistry of the cells. Typically low deviation over aging Battery Capacity Battery Energy Available Battery Energy ✓ **Impedance [Ohm]:** Resistance to charge flow within the pack • Typically increases over aging with dependencies of State of Charge and Temperature **Energy [Watt-hours]:** Total amount of work that can be delivered by the battery Battery Internal Losses Battery Open-Circuit Voltage \checkmark • Depends on discharge conditions (load, temperature)

Power capability [Watt]: Rate of energy flow that the battery can deliver (discharge) or accept (charge)

- Depends mainly on battery voltage and internal impedance. •
- Battery is not always the limiting component for vehicle power capability (ex: charge cables, electric motor, etc.)

Vehicle range is the combination of vehicle consumption under a given drive profile and the amount of <u>energy</u> that the battery can deliver.

This amount of energy available depends on several key battery characteristics with different importance and evolution over battery aging.

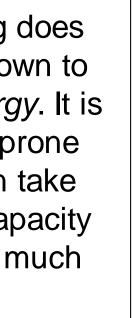




A Tesla on a chassis dyno

Official range testing does require a full drive down to measure battery *energy*. It is a complex process prone to mistakes that can take days to complete. Capacity test procedures are much simpler.





How should SOH be defined?

Criteria	Descriptior
Value to customers	How valuable and use
Correlation with battery health	How indicative of bat
Transparency to customer	Well defined metric w
Validation/Verification feasibility at scale	How feasible is it to va field.
Measurement feasibility by battery ECU	Evaluates the feasibili a given accuracy targe

We narrowed down the selection of metrics to the following ones: \bullet

- Range [Range retention]
- Energy [Energy retention] _____
- Capacity [Capacity retention]
- Impedance [Impedance growth]

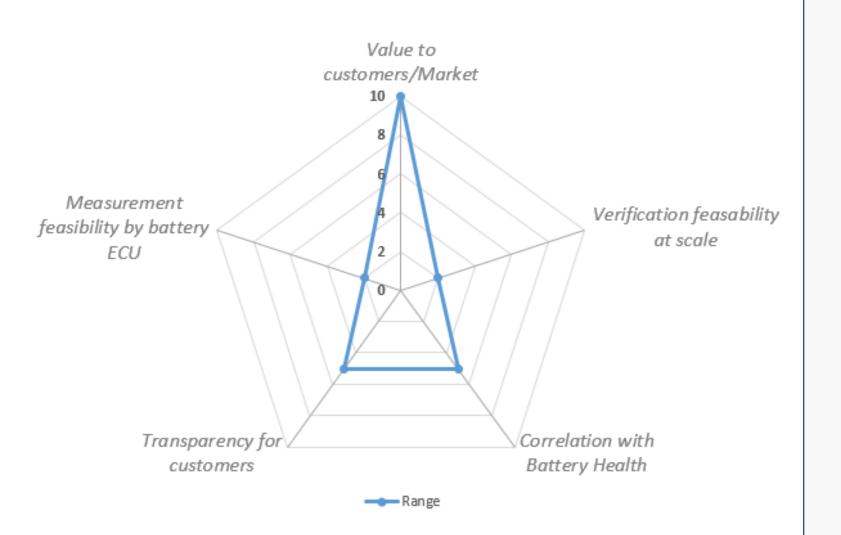
In order to find the best metric for SOH we defined the following criterion:

- eful is the metric to customers
- ttery health is the metric
- with good accuracy
- validate the accuracy of the metric in the
- lity of onboard computation of the metric for get.

For each metric, review the different criterion and assign a grade from 0 (bad) to 10 (great)



Criteria	Evaluation [0-10] for the metric : <u>Range retention</u>		
Value to customers/Market	10		
Verification feasability at scale	2		
Correlation with Battery Health	5		
Transparency for customers	5		
Measurement feasibility by battery ECU	2		



- system.

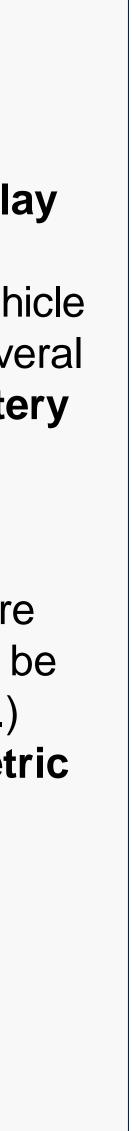
Metric : Range retention

 The measurement of a vehicle range is the result of a complex and lengthy process that is necessary in order to correctly capture the different factors at play

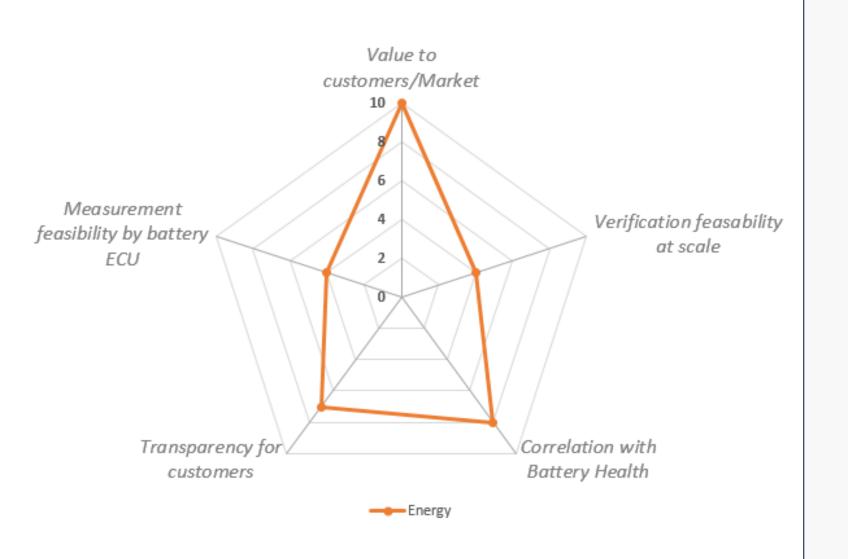
• From a customer standpoint, the idea of knowing the range retention of an EV vehicle appears valuable. The apparent simplicity of this metric unfortunately hides several shortcomings, mainly because it depends on many factors external to the battery

Range retention is **not a direct indication of battery health** The high number of factors defining vehicle range **negatively impact the** transparency of this metric. (ex: Efficiency can improve thanks to software controlling vehicle behavior, by example motor control. Also, efficiency can be reduced by components outside of the battery system like tires, clutch, etc.) A standalone battery would not be able to report a range retention metric as parameters specific to the vehicle using the battery are required.

• The large number of factors impacting range retention calculation significantly reduces the precision of the metric and increases the difficulty to root cause discrepancies between reported and actual values.



Criteria	Evaluation [0-10] for the metric : <u>Energy retention</u>		
Value to customers/Market	10		
Verification feasability at scale	4		
Correlation with Battery Health	8		
Transparency for customers	7		
Measurement feasibility by battery ECU	4		



- consequences:
 - ${\bullet}$
 - ${\bullet}$
 - lacksquare

Metric : Energy retention

Energy is the battery characteristic that relates the most directly to vehicle range.

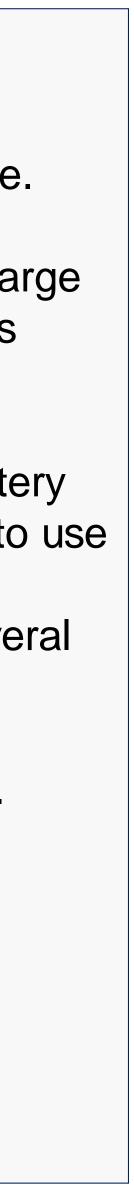
Energy available is a function of battery capacity, voltage, impedance and discharge load. Therefore, battery energy depends on the application conditions and varies based on test temperature, discharge rate, etc.

Internal losses increase with the square of the load. For a given drive cycle, battery load depends on the vehicle consumption. It is increasingly common for OEMs to use a given powertrain as a platform for different vehicles that can have significant consumption delta. The fact that energy depends on the discharge load has several

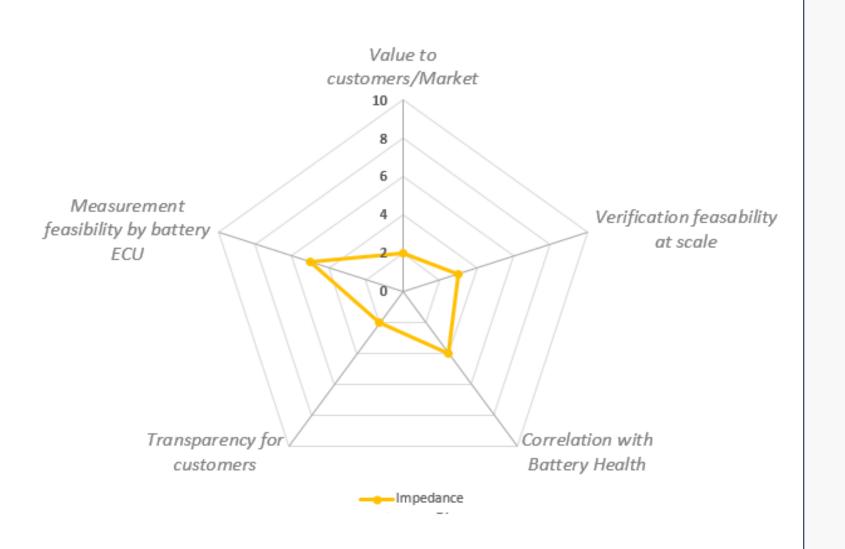
A standalone battery would not be able to report an energy retention **metric** as parameters specific to the vehicle using the battery are required.

Measuring the actual energy of aged packs requires a test procedure that correctly follows the discharge load, which adds complexity.

Complexities for the battery ECU to accurately compute the metric and therefore reduces the precision of the metric.



Criteria	Evaluation [0-10] for the metric : Impedance growth		
Value to customers/Market	2		
Verification feasability at scale	3		
Correlation with Battery Health	4		
Transparency for customers	2		
Measurement feasibility by battery ECU	5		



- range over time.
- time horizon.
- a single number.
- or discharge power in a vehicle.

Metric : Impedance growth

Impedance reduces the energy available to the vehicle, but this inefficiency is generally a small fraction of delivered energy and therefore *impedance growth is* much less important than capacity loss as they relate to vehicle

Like capacity, internal impedance changes over the life of a battery as well. However, this parameter strongly depends on temperature, State-Of-Charge (SOC) and

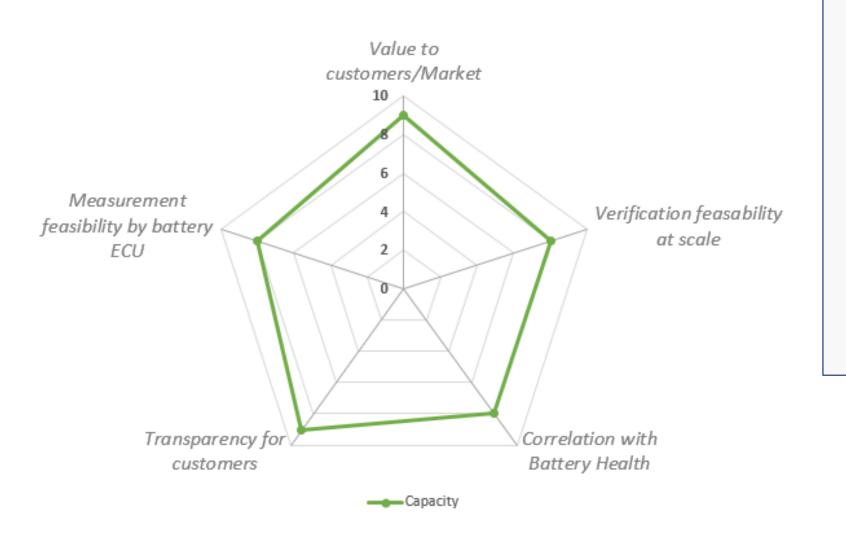
Therefore impedance, and impedance growth are highly dependent on test conditions. It can be misleading and inaccurate to reduce impedance growth to

Impedance growth can also impact maximum battery power capability. This is a second order effect and the battery is not necessarily the component limiting charge

Overall, knowing impedance growth doesn't provide much value to the customer.



Criteria	Evaluation [0-10] for the metric : <u>Capacity retention</u>		
Value to customers/Market	9		
Verification feasability at scale	8		
Correlation with Battery Health	8		
Transparency for customers	9		
Measurement feasibility by battery ECU	8		



- \bullet
- lacksquare
- \bullet
- lacksquare

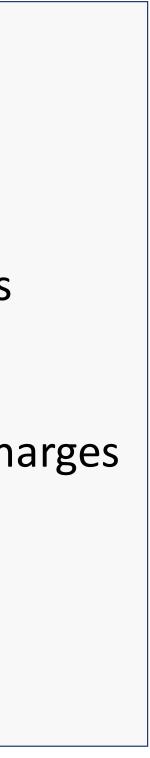
Metric : Capacity retention

Battery capacity is directly proportional to vehicle range.

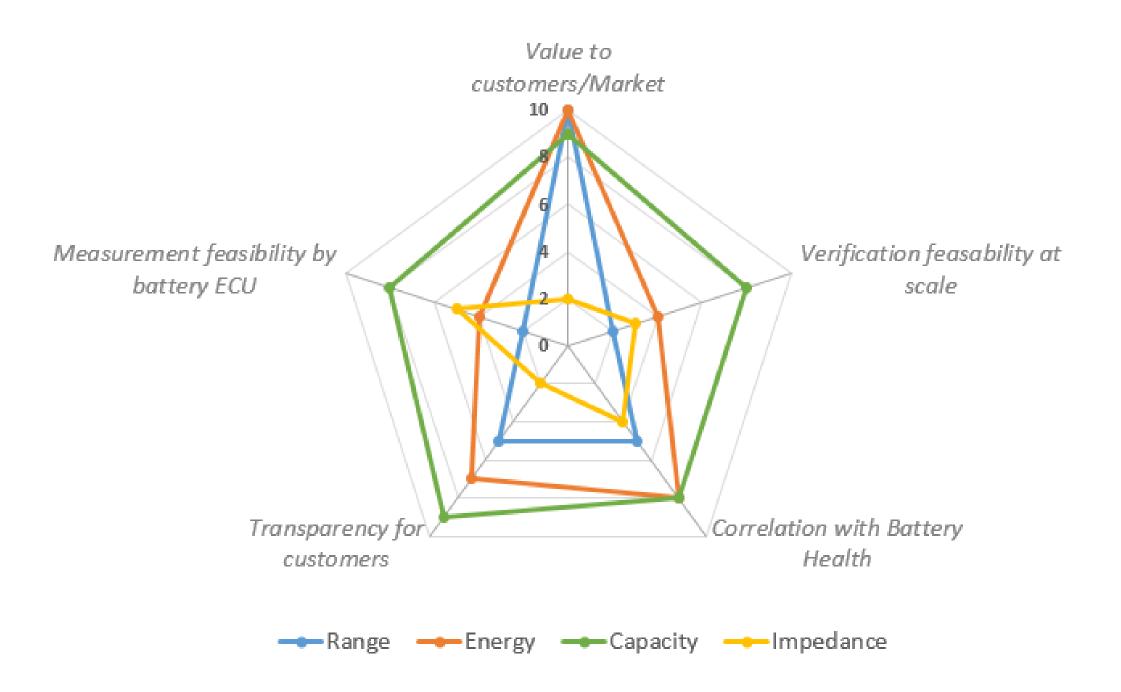
This metric is the one that depends the least on test conditions (Discharge vs Charge capacity, Charge/Discharge rate, temperature, etc.)

Capacity can be easily run with an onboard diagnostic procedure which discharges and charges the battery with little conditioning.

Capacity estimates can be verified with simple measurement equipment



What should define SOH ?



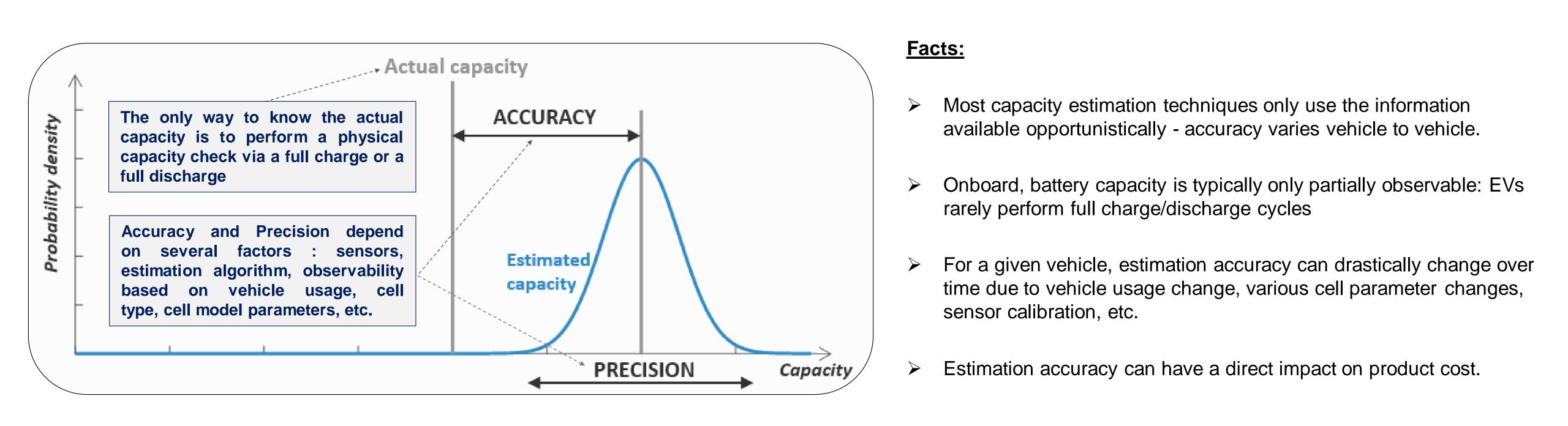
Capacity retention is the most feasible SOH metric

Criteria	Metric proposal : grade [0-10]			
	Range	Energy	Capacity	Impedanc
Value to customers/Market	10	10	9	2
Verification feasability at scale	2	4	8	3
Correlation with Battery Health	5	8	8	4
Transparency for customers	5	7	9	2
Measurement feasibility by battery ECU	2	4	8	5



Onboard capacity estimation

comes with a potential error that depends on a combination of many different factors.



Most OEMs use in situ, onboard capacity estimation that can vary in accuracy based on many factors. Proprietary algorithms are used to handle inaccuracies and output an estimate that can be consumed by other ECU algorithms. Onboard capacity estimation is not necessary designed as diagnostic signal.

Most Battery Management Systems estimate remaining capacity onboard using various methods. The estimation

Limitations of onboard capacity estimation

- not designed as continuous diagnostics signal.
- > Aggregation of individual estimates at the fleet level can provide valuable insights, sometimes highlighting trends due to algorithm error under given conditions rather than actual battery degradation trends.
- is not cycled), capacity cannot be observed, while actual capacity may degrade.
- **Onboard estimates** are **not suited to be used as a pass/fail performance criteria**.
- Verifying the accuracy of a product's capacity estimation by a third party would require significant efforts:
 - possible ex post.
 - the update.
 - performance of estimation algorithms on aged cells until representative aged packs become available.

Making rules relying on situ onboard capacity estimation is fraught with challenges for OEMs and regulators. A better solution would be to rely on physical measurements of battery capacity.

> Most OEMs use in situ, onboard capacity estimation that can vary in accuracy based on many factors. Proprietary algorithms are used to handle inaccuracies and to output estimates that can be consumed by other ECU algorithms. Onboard capacity estimation is

Observability of battery capacity strongly depends on the usage of the battery. For example when a vehicle is not used (its battery

> It would be necessary to perform a very large number of tests in order to verify the metric's compliance. Statistical sampling is only

> Onboard estimation algorithms can be updated over time. Such a change would invalidate any verification dataset collected before

Estimation algorithms often rely on cell model parameters that can evolve over cell aging. As a result it is not possible to verify the

VERIFICATION OF CAPACITY DIAGNOSTIC TEST

- Verification Proposal:
 - X vehicles sampled and diagnostic test run
 - OEM provides rated Beginning of Life (BoL) capacity
 - Full drive down on dynamometer from maximum charge mode to vehicle shut down on Shortened Type 1 test procedure. Similar procedure for range test.
 - New vehicles shall not measure Y% greater Amp-hours than rated BoL capacity
 - Used vehicles shall be within Z% of diagnostic test retention based on measured amphours and BoL capacity at any point in A years or B km