			00		000		000
Туре 0	50%	50%	50%	50%	45%		
				Same as tractor + semitrailer.  To be compared with performance of a full-trailer (50%) → do we have a proven calculation?			
Compati bility	Annex 10 Diagram 2 Towing vehicles and trailers	Annex 10 Diagram 2 Towing vehicles and trailers	Annex 10 Diagram 2 Towing vehicles and trailers X 0.95	Annex 10 Diagram 2 Towing vehicles and trailers X 0.95	Annex 10 Diagram 4A Semi-trailers		
				Are these 5% relevant for a dolly?		t	

Annex 10
Diagram 2
Towing vehicles and trailers



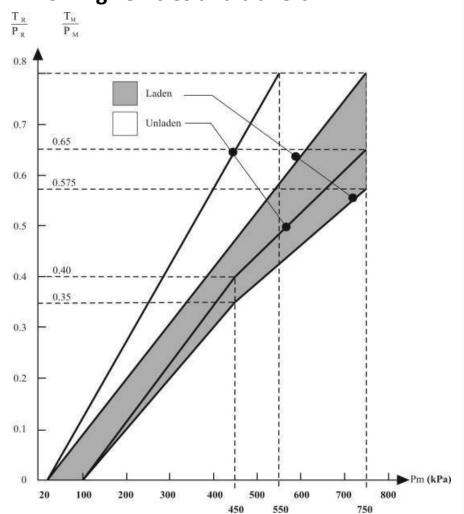
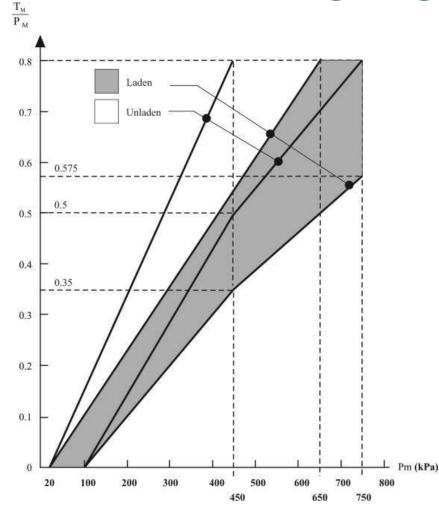
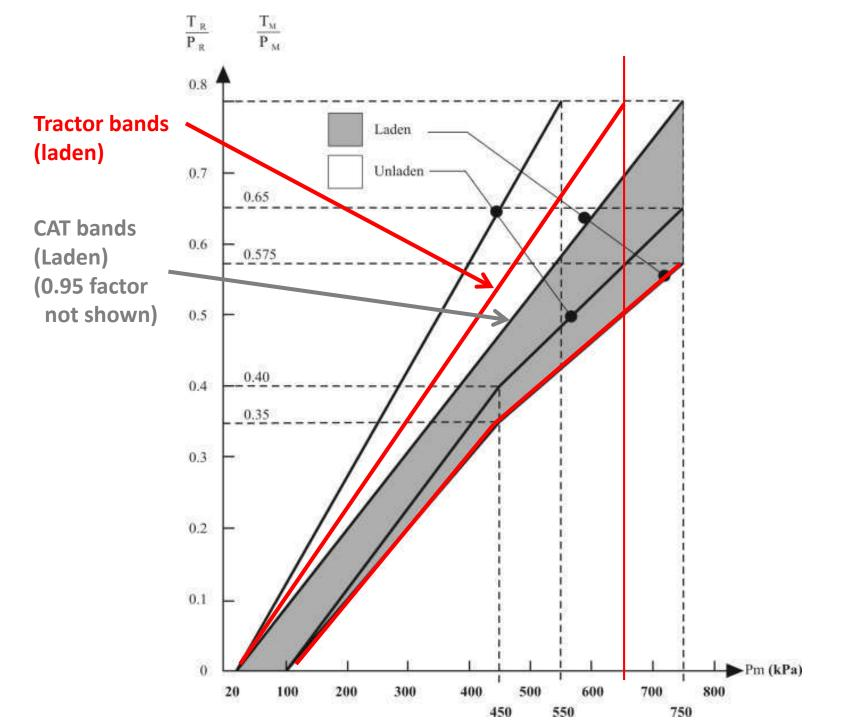


Diagram 3
Tractors for semi-trailers





Both Dollies and tractors must be compatible with a semi-trailer



## Annex 10

- 5.2. For centre-axle trailers fitted with compressed-air braking systems:
- 5.2.1. The permissible relationship between the braking rate TR/PR and the pressure pm shall lie within two areas derived from diagram 2 of this annex, by multiplying the vertical scale by 0.95. This requirement shall be met at all pressures between 20 and 750 kPa, in both the laden and unladen states of load.