Particle Number and Ash Emissions from a Heavy Duty Natural Gas and Diesel w/DPF Engine

Imad A. Khalek, Huzeifa Badshah, Vinay Premnath & Daniel Preece Southwest Research Institute (SwRI) Ikhalek@swri.org

Rasto Brezny Manufacturers of Emission Controls Association (MECA)

November 7, 2017



Acknowledgements

 This task was funded by the Manufacturers of Emission Controls Association (MECA), as a supplement to SwRI Ultra-Low NO_X project funded by the California Air Resources Board (CARB)



Background

- Solid particle number (PN) (> 23 nm) has become a regulatory metric in the EU, but not in the USA
 - The EU is also working to take into account PN below 23 nm down to 10 nm
- Solid PN limit is much more stringent than the PM mass limit
 - Meeting the PN limit typically results in PM mass 90% below the mass standard
- Engines without exhaust particle filters, regardless of engine technology and fuel, will have a difficult time competing with engines with filters relative to PN emissions in the real world



Objective

- The objective of this work is to characterize PN & Ash emissions from two different modern engine platforms (CNG with TWC & Diesel with SCRF/SCR) that both meet ultra-low NOx emissions at or below 0.02 g/hp-hr (90% below current heavy-duty NO_X limit in the USA)
- Note:
 - Both engine platforms have not been calibrated or optimized for PN reduction to meet the EU number standard
 - Both engines are intended to meet US PM Mass Standard



Test Articles

Diesel - 2014 Volvo MD13TC (Euro VI)

- A diesel engine with cooled EGR, DPF and SCR
 - 361kw @ 1477 rpm
 - 3050 Nm @ 1050 rpm
- Representative platform for future GHG standards for Tractor engines
- Incorporates waste heat recovery – turbo-compound (TC)



SwRI

CNG – 2012 Cummins ISX12G

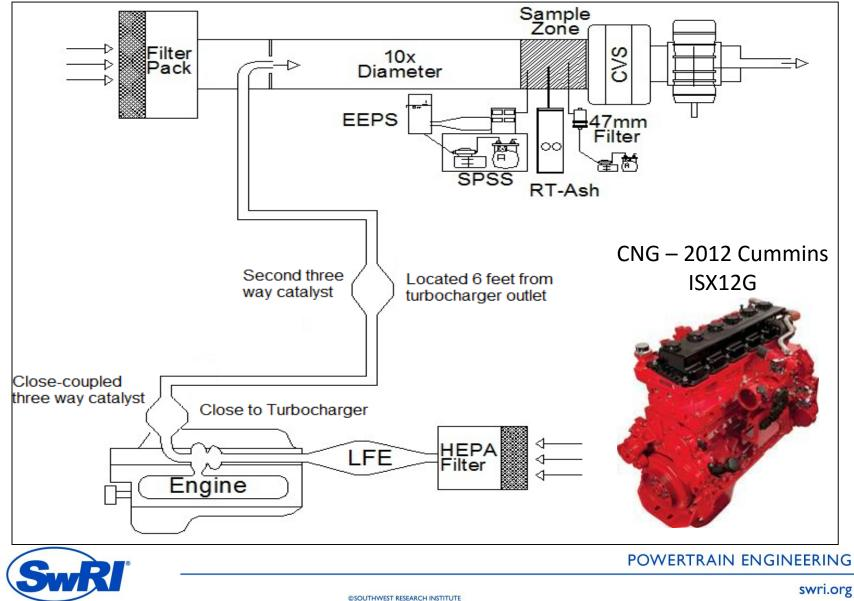
- A stoichiometric engine with cooled EGR and TWC
 - 250 kw @ 2100 rpm
 - 1700 Nm @ 1300 rpm
- Suitable for a variety of vocation types



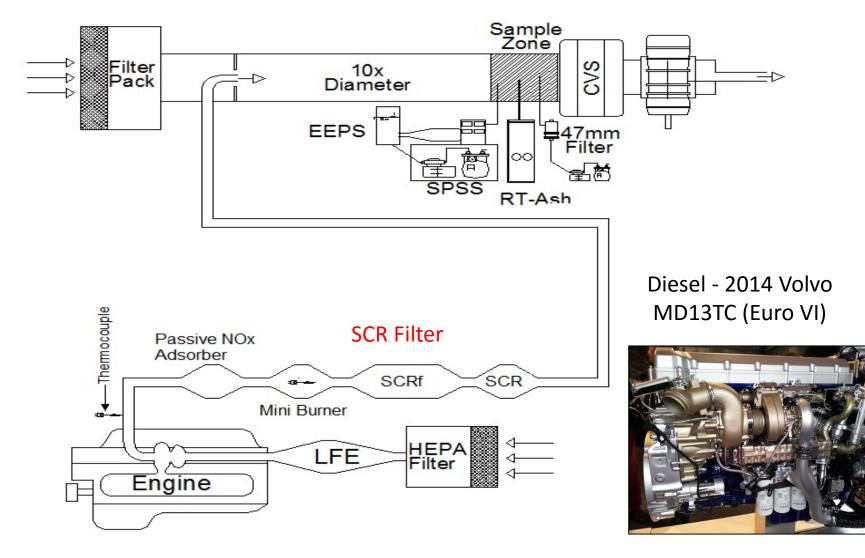
Gas Species	Concentration (vol. %)
Methane (CH ₄)	90.0 ± 1.0
Ethane (C ₂ H ₆)	4.0 ± 0.5
C ₃ and Higher	2.0 ± 0.3
C ₆ and Higher	0.2 max
Oxygen (O ₂)	0.5 max
Inert Components (CO ₂ and N ₂)	3.5 ± 0.5
Hydrogen (H2)	0.1 max
Carbon Monoxide (CO)	0.1 max
Sulfur (S)	16 ppm max

POWERTRAIN ENGINEERING

Test Cell Configuration – Natural Gas Engine Platform



Test Cell Schematic – Diesel Engine





POWERTRAIN ENGINEERING

Particle Instruments

SwRI SPSS



Facilitate Solid Particle Measurement (Used Upstream of EEPS)

RT-Ash



Real time Ash Number Concentration Measurement

> CPC 3025 50% detection at 3 nm 90% detection at 5 nm

TSI EEPS



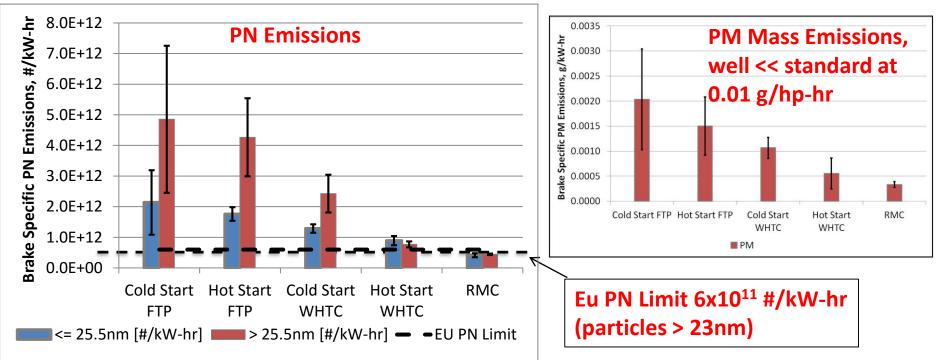
Real time Size distribution and Number Concentration Measurement

Full Flow CVS and Part 1065 PM Filter measurement

POWERTRAIN ENGINEERING



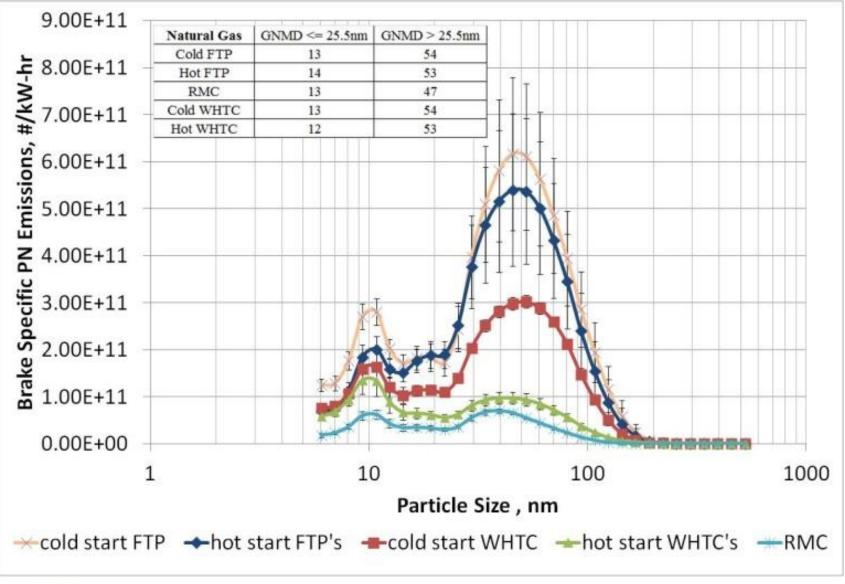
Results – Solid PN Emissions (Natural Gas Engine)



- Cold Start FTP indicated highest emissions of particles >25 nm
- Sub 25 nm particle emissions were comparable between cold and hot start FTPs
- Sub 25 nm particles constitute ~ 30% of total number emissions for both cold-start and hot-start FTPs
- Sub 25 nm particle emissions was more than >25 nm particle emissions for WHTC Hot-Start



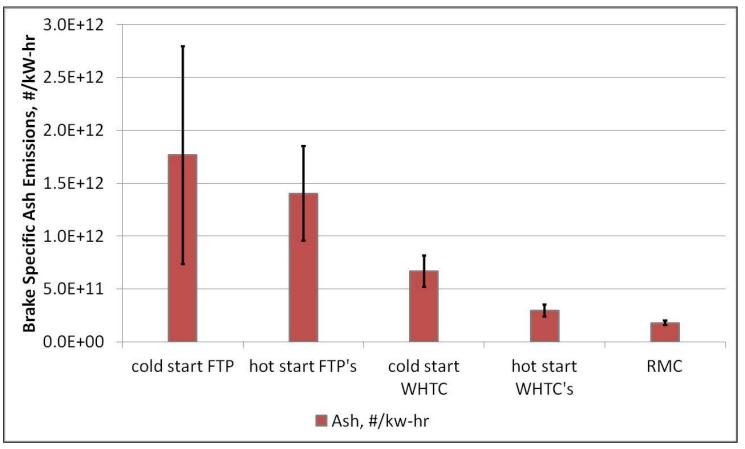
Results - Size Distribution (Natural Gas Engine)





POWERTRAIN ENGINEERING

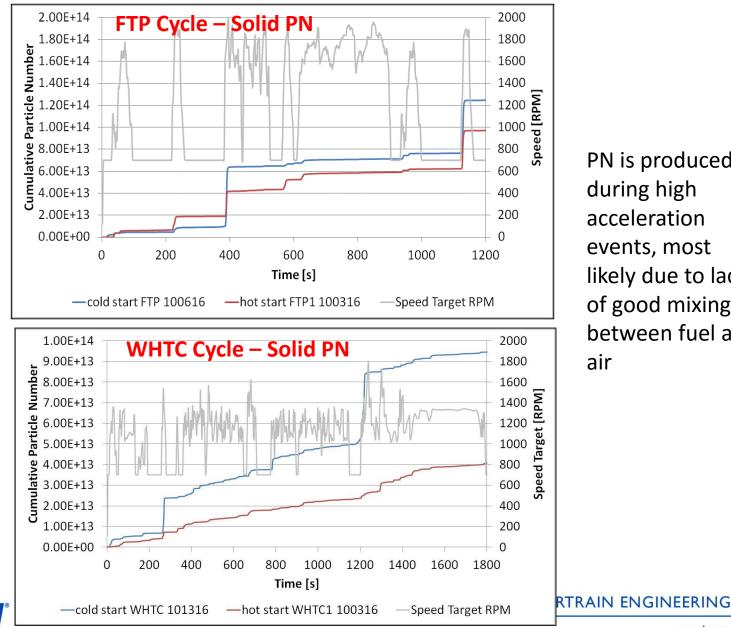
Results - Ash Emissions (Natural Gas Engine)



- Ash emissions was ~ 20 to 30% of total PN, but represents a higher fraction of sub 25 nm particles
- Cold-start cycles resulted in more ash emissions compared to hot-start cycles
- FTP ash emissions was twice that of WHTC ash emissions

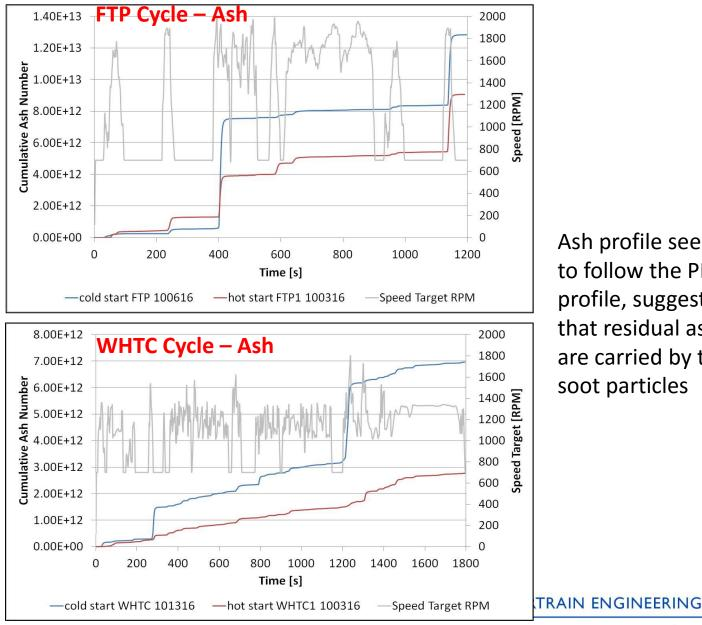


Results - PN Emissions Profile (Natural Gas Engine)



PN is produced during high acceleration events, most likely due to lack of good mixing between fuel and air

Results - Ash Emissions Profile (Natural Gas Engine)

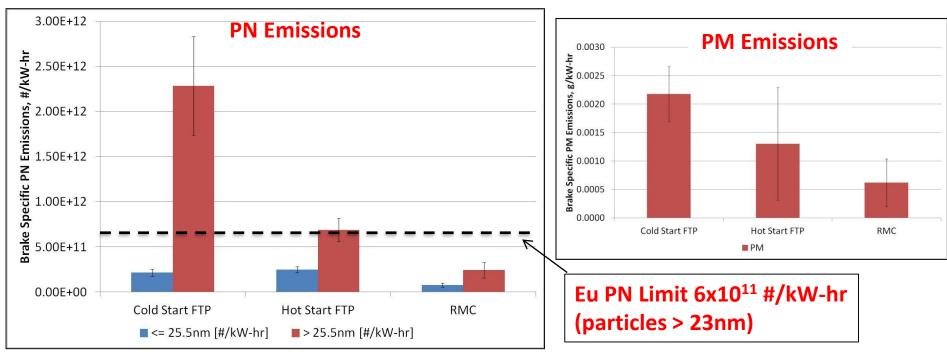


Ash profile seems to follow the PN profile, suggesting that residual ash are carried by the soot particles



swri.org

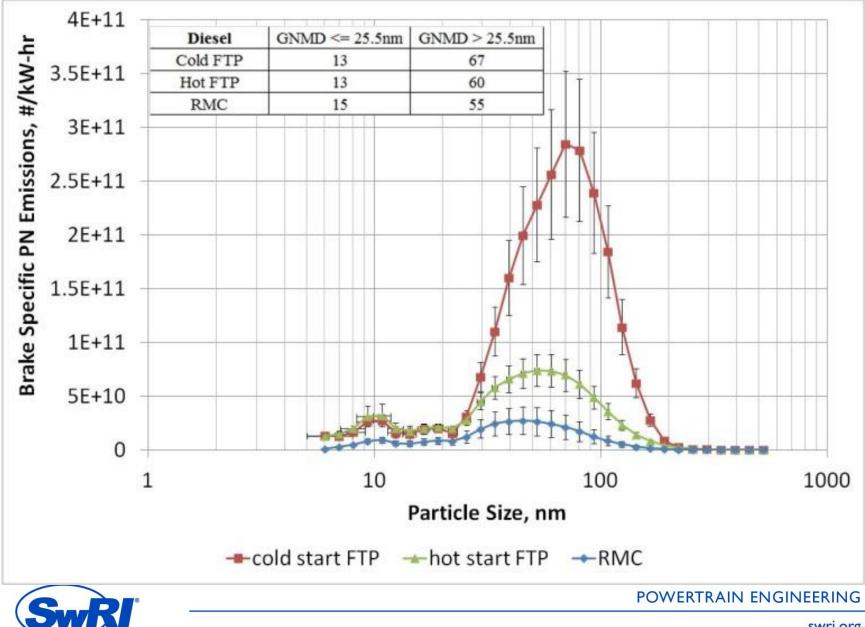
Results – Solid PN Emissions (Diesel Engine/SCRF)



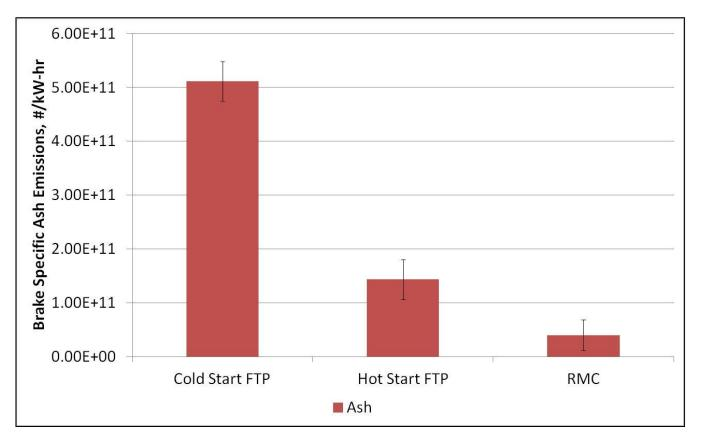
- Cold Start FTP indicated highest emissions of particles >25 nm
- Sub 25 nm particle emissions were comparable between cold and hot start FTPs
- Sub 25 nm particles constitute ~ 10% of total number emissions for cold-start FTP and ~ 30% for hot-start FTPs



Results - Size Distribution (Diesel Engine/SCRF)



Results - Ash Emissions (Diesel Engine/SCRF)

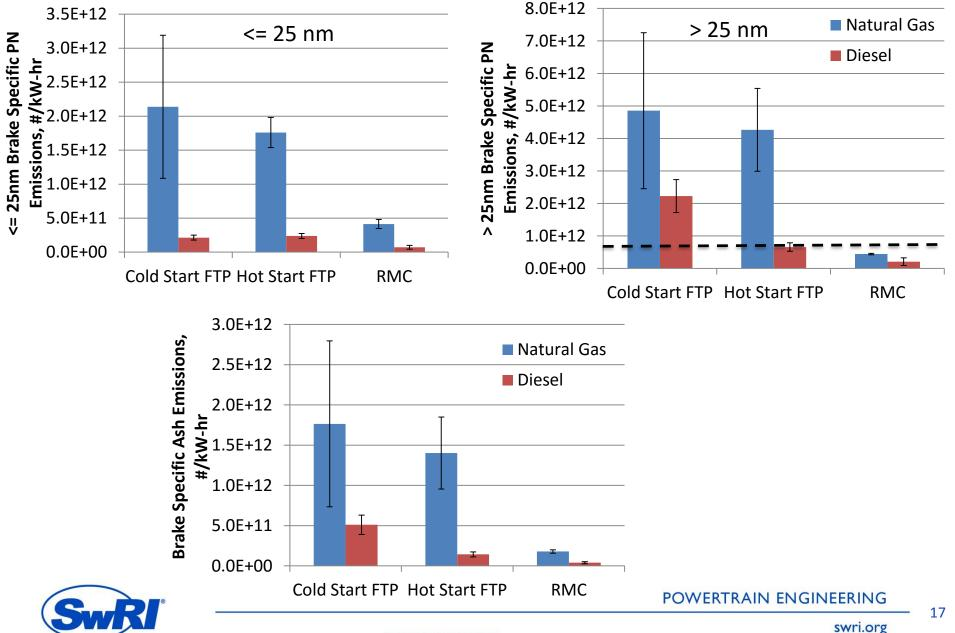


- Ash emissions was ~ 15 to 20% of total number emissions
- Cold-start cycles resulted in more ash emissions compared to hot-start cycles



swri.org

Comparison – Natural Gas vs. Diesel w/DPF



Main Observations/Conclusions

Solid PN > 25 nm

Natural gas engine produced a factor of 2 (cold-start FTP & RMC) to a factor of 8 (hot-start FTP) higher PN, compared to diesel with SCRF/SCR

Solid PN< 25 nm</p>

 Natural gas engine produced a factor of 5 (RMC) to 10 (coldstart FTP) higher PN, compared to diesel with SCRF/SCR

Ash PN

- Natural gas engine produced a factor of ~5 (FTP cold-start & RMC) to a factor of 10 (hot-start FTP) higher ash, compared to Diesel with SCRF/SCR
- This work shows that the CNG engine (without filter) emit more solid particles and ash than a diesel with DPF/SCR





Southwest Research Institute[®]

For questions or any other matters please contact: Imad A. Khalek, Ph.D., Sr. Program Manager <u>Ikhalek@swri.org</u> Tel: 210-522-2536